

Standard Model 781-1824 (18" x 24") BradEX®
Standard Model 781-1830 (18" x 30") BradEX®
Standard Model 781-1836 (18" x 36") BradEX®
Standard Model 781-18362
(18" x 36", tempered glass) BradEX®
Standard Model 781-2430 (24" x 30") BradEX®
Standard Model 781-2436 (24" x 36") BradEX®
Standard Model 781-24362
(24" x 36", tempered glass) BradEX®
Standard Model 781-2448 (24" x 48") BradEX®
Standard Model 781-2448 (24" x 48") BradEX®
Standard Model 781-2460 (24" x 60") BradEX®
Standard Model 781-2460 (24" x 60") BradEX®

Product Materials

FRAME: One-piece, roll-formed stainless steel with bright annealed finish. Channel is 3/4" x 3/4" x 7/16" with 90° mitered corners. Double strength continuous integral stiffener on all sides for added strength.

BACK: Galvanized steel.

MIRROR: First quality 1/4" float glass, thermosetting infrared cured paint backing with Poly-Glaze protective finish. Manufactured in accordance with ASTM C 1036 and ASTM C 1503. All edges protected by shock-absorbing, neoprene tubing. The back of the mirror is protected by a sheet of 1/4" extruded polystyrene, which is placed between the mirror and the galvanized steel.

MOUNTING BRACKETS: 18 gauge cold rolled steel.

Installation

Verify all rough-in dimensions prior to installation. Secure concealed mounting bracket to wall with screws (not included) at holes provided. Mounting kits available through Bradley (ref. #899-026). For more information, visit bradleycorp.com. Provide in-wall backing at mounting screw locations. Position mirror over mounting bracket to engage hanger tabs Slide mirror down and lock into position.


Guide Specification

Mirror shall be framed with one-piece, roll-formed stainless steel with 3/4" face and neatly mitered corners. Double -strength continuous integral stiffener on all sides. Back of unit shall be galvanized steel. Separate brackets for concealed mounting. Mirror shall be of first quality 1/4" polished float glass, guaranteed for 15 years against silver spoilage and protected by shock-absorbing, neoprene tubing with Poly-Glaze protective finish.

Framed Mirror shall be Bradley Model 781- "Wx "H (specify width and height).

Orders composed of products indicated as **BradEX®** will be available to ship in three days after receipt of order at the factory. There is no pricing penalty for this service from Bradlev.

Page 1 of 2 6/7/2024
This information is subject to change without notice.
Bradley_Mirror_781



ADA Compliant

- Consult local and national accessibility codes for proper installation guidelines.
- Conformity and compliance to local and national codes is the responsibility of the installer.

Optional Features

| Features | | |
|----------|---|----|
| | 1/4" tempered glass mirror in lieu of polished float glass mirror* | -2 |
| | Highly polished No. 8 architectural finish, 20 gauge stainless steel in lieu of polished float glass mirror | -4 |

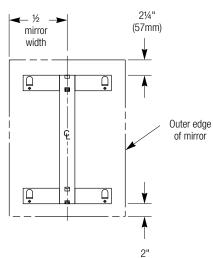
*Either the Length (L) or the Width (W) must be greater than 25".

- An inherent characteristic of a manufacturing process for tempered glass is distortion which may vary from mirror to mirror.
- Stainless steel mirrors will differ in optic quality from glass mirrors.
- In larger sizes, stainless mirrors are subject to distortion and/or "oil canning" for which Bradley Corporation cannot accept responsibility.
- Bradley mirrors are not field interchangeable from horizontal to vertical or vice versa. Always specify width first.

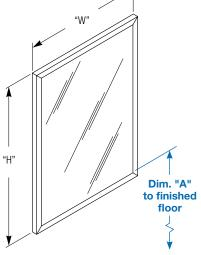


Dimensions

MIRRORS 30" WIDE AND UNDER

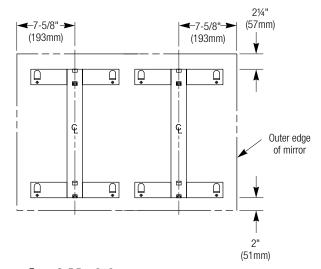


(51mm)



| Dim. "A" Key Surface: | For Dim. "A" | Bottom of Unit | | | | |
|--|-----------------------|----------------|--|--|--|--|
| lirror's bottom edge of | 40" (1016mm) | 39¼" (997mm) | | | | |
| the reflecting surface to finished floor | 37" (940mm) | 36¼" (921mm) | | | | |
| | 34" (864mm) | 33¼" (845mm) | | | | |
| Rough wall opening: | | | | | | |
| Surface Mount: | ee overall dimensions | | | | | |

MIRRORS OVER 30" WIDE



BradEX® Models

| Width (Inches) W | Height (Inches) H | Overall Dimension (Inches) | Overall Dimensions (Millimeters) | Standard Model Number |
|------------------------|-------------------------|----------------------------------|--|-----------------------------|
| 18" | 24" | 18 x 24 | 457 x 610 | 781-1824 |
| 18" | 30" | 18 x 30 | 457 x 762 | 781-1830 |
| 18" | 36" | 18 x 36 | 457 x 914 | 781-1836 |
| 18" | 36" | 18 x 36 | 457 x 914 | 781-18362 |
| 24" | 30" | 24 x 30 | 610 x 762 | 781-2430 |
| 24" | 36" | 24 x 36 | 610 x 914 | 781-2436 |
| 24" | 36" | 24 x 36 | 610 x 914 | 781-24362 |
| 24" | 60" | 24 x 60 | 610 x 1524 | 781-2460 |
| 24" | 48" | 24 x 48 | 610 x 1219 | 781-2448 |
| 36" | 36" | 36 x 36 | 914 x 914 | 781-3636 |

Model 781 series channel-framed mirrors can be fabricated to fit a maximum size of 120"W x 72"H.

Orders composed of products indicated as **BradEX®** will be available to ship in three days after receipt of order at the factory. There is no pricing penalty for this service from Bradley.

Page 2 of 2 6/7/2024 This information is subject to change without notice. Bradley_Mirror_781

View Latest Version

© 2024 Bradley
P.O. Box 309, Menomonee Falls, WI 53052-0309
800 BRADLEY (800 272 3539) +1 262 251 6000
bradleycorp.com